

Specifications

Series 350

Pressure Balance Shower Set

1.005664

(1.005664T - Trim Only)

Loire Handle

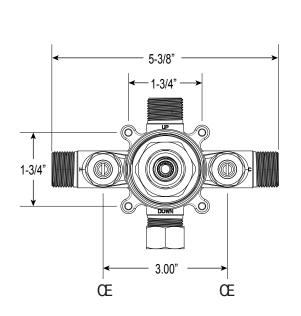
16 pt.

· Forged brass construction

- Valve cartridge 18.30.893
- · Adjustable hot limit safety stop
- · Reversible cartridge
- 5.6 GPM @ 45 PSI

FEATURES:

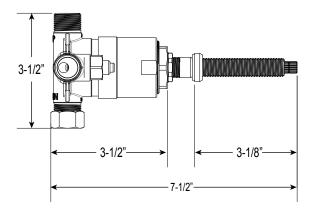
- · Includes showerhead, arm, and flange
- · Certified to meet or exceed the following codes and standards: ASME A112.18.1/CSAB 125.1-2012



FRONT VIEW

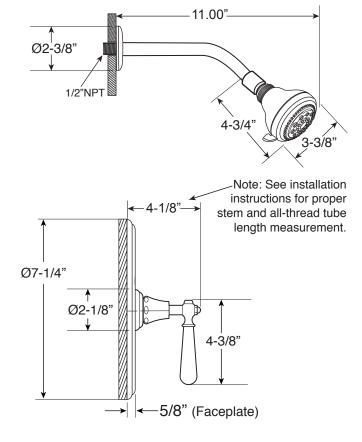
*Note: Stem and all-thread tube will be sent with handle trim.

SIDE VIEW



Current valve in use: Circa 4/2014 - present Contact Customer Service for Older Versions

For additional information on cartridges or extension kits, see 'Rough Valving' section in current catalog.



Note: Measurements are subject to change. No responsibility is assumed for use of superseded or voided pages.