



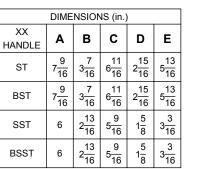
CF-K50-101-XX

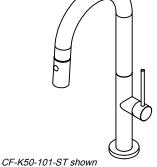
## **Features**

- Solid brass construction
- High-arc 360° rotating spout allows for easy filling of large pots and cleaning
- Magnetic docking secures sprayhead into spout
- One button brass sprayhead has dual function aerated or spray mode
- Spray jets have easy-to-clean surface that withstands mineral build-up
- Quiet polymer-braided hose with rotating joint at sprayhead allows for
- smooth and non-binding operation
- *Ceramic disc cartridge* 1.8 gpm (6.8 L/min) max flow rate
- Over 30 finishes including 15 PVD finishes

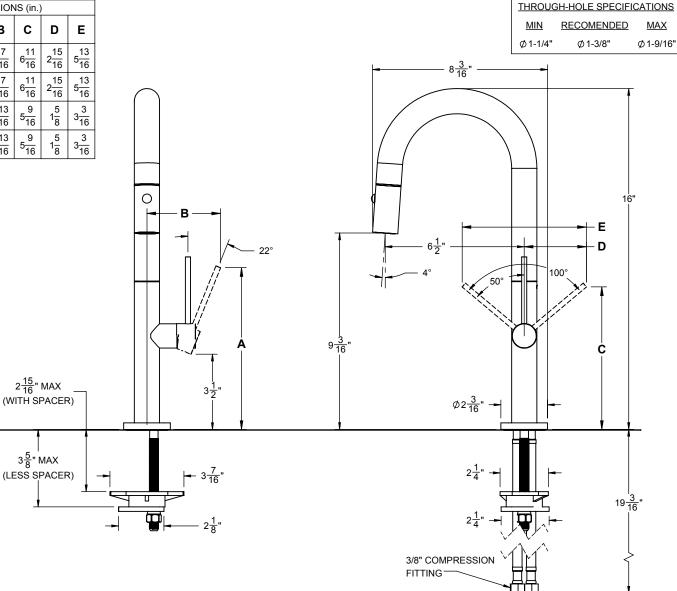
**Codes/Standards Applicable** Meets or exceeds the following at date of manufacture:

- ASME A112.18.1/CSA B125.1
- NSF 61 and NSF 372





XX = DENOTES HANDLE STYLE



ALL DIMENSIONS SHOWN TO NEAREST 1/16"